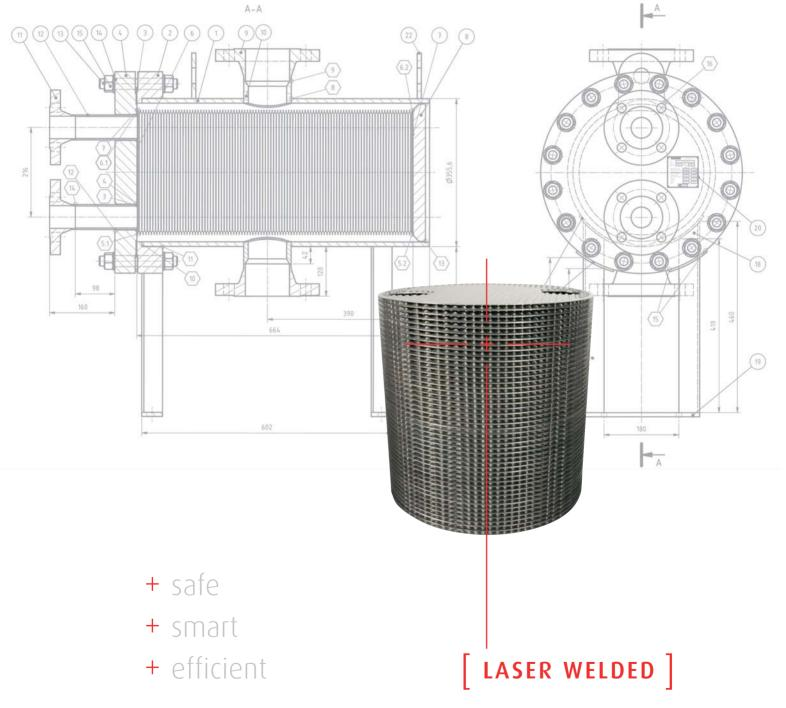
# GESMEX





# The XPS for use under hard processing conditions.

Our answer to the questions and challenges from the market for heat exchangers is the XPS: the complete heat exchanger for industrial applications which combines all the benefits of an effective, safe and compact product with innovative manufacture for our customers.

# **Compact design**

In plate heat exchangers the concentration of exchanger surfaces is high but the structural volume for the same performance is many times lower than in shell & tube heat exchangers.

In the round heat exchanger plates of the XPS the stresses caused by pressure or temperature are more uniformly distributed than in rectangular plates and thus the risk of stress cracks is minimised.

The cylindrical jacket is the optimal shape for a pressure vessel, allowing lower material thicknesses and a lower weight than for apparatus of square construction.

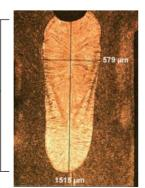
COMPARSION: XPS vs. Shell & Tube Heat Exchanger

# Laser welded plate packs

Due to the use of laser welding technology the weld seams on the XPS achieve much greater connection cross-sections. At the same time the heat brought in by welding is minimised.

Minimal heat affected zones mean less annealing colours and fewer changes in the material structure. Smaller weld pool volumes prevent the formation of blow holes or pores during solidification.

The result is plate packs with a greater leakage security and few possible corrosion starting points.



Connection cross-section \_\_\_\_\_ up to 3.5 x plate thickness.



# **Different corrugation patterns**

Our heat exchanger plates are made with a regularly corrugated surface and with different corrugation angles.

Plates with a flat corrugation angle (H plates) allow high heat transfer rates caused by a highly turbulent flow in the flow channels. Plates with a steep corrugation angle (L plates) are used in applications which have to be optimised for pressure loss.

In gas/gas applications or in slightly contaminated media we use plates with a greater channel cross-section (G plates).

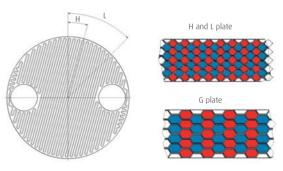
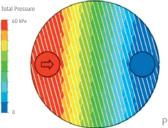


PLATE PROFILE

## **Optimal operating characteristics**


Along with high heat transfer rates, the turbulent flow also leads to a strong self-cleaning effect and permits a high temperature approach of the media.

The pressure distribution at right angles to the flow is very homogeneous, so the media distribute themselves very well in the lateral direction, and thus across the whole plate.



PRESSURE DISTRIBUTION

# Type XPS



- + intense cycling loads
- + leakage protection

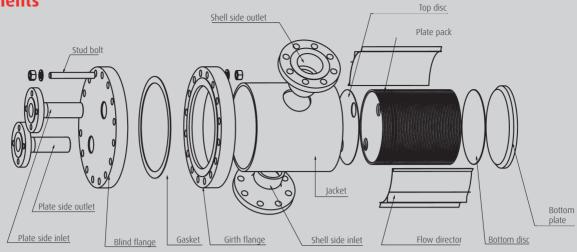
+ accessories

# For applications in

- + Chemicals
- + Petrochemicals
- + Oil and gas delivery
- + Pharmaceutical industry
- + Energy generation
- + Bio-energy
- + Shipbuilding
- + Paper and steel manufacture



# **Components**



# **Container shapes**

Fully welded



A completely gasket-free design

Accessible from one end



Allows shell side inspection of the plate pack

#### Accessible from both ends



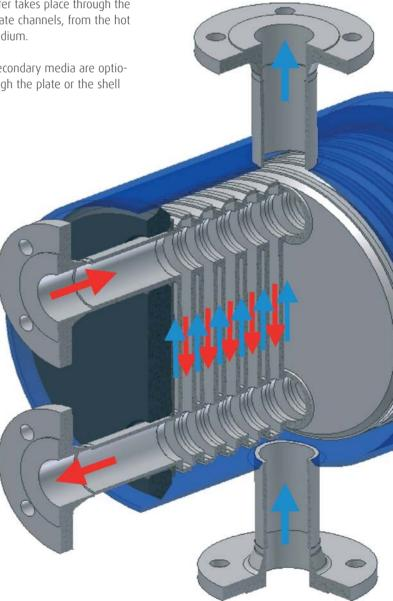
Two packs – for very high performance or for different circuits

### **Function**

Heat exchanger plates form parallel channels through which hot and cold media flow alternately.

The heat transfer takes place through the walls of the plate channels, from the hot to the cold medium.

Primary and secondary media are optionally fed through the plate or the shell side



# Installation positions and set-ups

possible with feet on the end plates

Horizontal or vertical, according to the guidelines of the process technology or to optimise the connection geometry

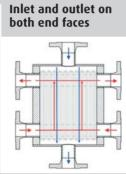
#### **On feet**



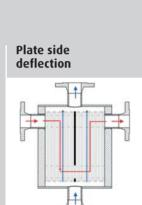
#### **On saddles**



# **Plate circuits**



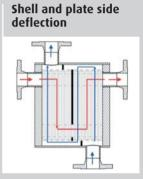
For large volumetric flows at the plate side



On lugs

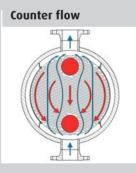
For greatly differing volumetric flows plate and shell side

#### frequently for vertical installations e.g. on columns



For optimising the pressure loss and transfer rates on both sides

# **Flow directions**



the most common form of flow guidance



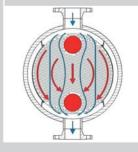
for different flow resistance

on the primary and secon-

dary side, e. g. gas / liquid

applications





for maximum temperature differences at the inlet



for units which

open at both ends

or longer models

# Туре ХРЅ

# **Development and manufacture**



# Modern manufacturing plant

At the heart of the manufacture of XPS heat exchangers is our laser welding centre. Together with the world market leader in laser welding technology, GESMEX has developed a process giving high quality weld seems and repeatable accuracy.

Our production plant also includes TIG and MAG welding work stations, pressing, assembly and test rigs and also storage and logistics facilities for a medium-sized industrial company.

Heat capacity	kw/	114,41	Margin 0.0	z
Media hot	Water	Conc. 100.0	z Speci	al
Customer n	edia name: 📕			
C Mass flow	ko/h	4858 5,00	n?/h 50	Vol. flow 🙃
Tempin /out 🚺	0,00	_	70,0	
Press. in 🛛 🚦	.00		680	Press. drop
barg	.00 ~~	_	680	nbar
Tempout / in 🚺	0.00		40,0	
C Mass Nov	ko/h	4334 5.00	m2/h 50	Vol. flow 🕫
Media cold	Water	Conc. 100.0	a Spec	
Customer n	edia name: 📘			
Design temp.	10		pressure	berg
		Test pre	ssure	berg
Passes / Gaps				Int

# Dimensioning to suit the application

XPS heat exchangers are individually calculated for each application. The basis for this is our design programme (GSX-Calc) which is based on a cell model theory and whose results are continuously validated in test series. The programme is regularly optimised particularly for complex applications such as condensation, partial condensation or vaporisation.



# Professional order processing

From the tender preparation right up to delivery our team of qualified engineers and skilled workers is available with specialisations such as thermodynamics engineers, experts in pressure vessels, CAD designers or specialist welding engineers.

Our medium-sized organisation structure allows manufacturing to the individual standards and factory standards of our customers and also a fast reaction to alterations at short notice.



## **Innovative product development**

A very high proportion of the investments made by GESMEX go into product development. We carry out development projects in close co-operation with universities and experienced engineering consultants. The results are confirmed by worst case testing such as burst test, alternating stress or cryogenic tests. In addition to this we implement unique equipment concepts such as for instance replacing the pipe bundles with plate packs in existing shell & tube heat exchangers.



# **Certified manufacturing**

GESMEX is a manufacturer of pressure vessels certified by TÜV Nord in accordance with the PED 97/23/EC, applying AD 2000, HPO Bulletin and also DIN EN ISO 3834 - 2. This includes welding process tests including the certification of our plant operators, TIG and MAG welders and also an audit of documentation and manufacturing plants.

Audits by highly reputated customers in the chemical industry successfully confirm the expertise of GESMEX as a manufacturer of heat exchangers for the process industry.

# **XPS-Facts**

# **Materials**

The selection of materials is determined by the operating media. Several materials are available for standard applications. The product range is constantly expanded when new materials are requested by new applications.

Plate Materials	Shell Materials
Austenitic steels, e.g.:	Ferritic steels, e.g.:
+ 1.4404/AISI 316L	+ 1.0305 / St. 35.8
+ 1.4547 / SMO 254	+ 1.0425 / P265 GH / AISI 516 Gr65
Nickel materials, e.g.:	Fine-grain steels, e.g.:
+ 2.4068 / AISI N02201	+ 1.0566 / P355 NL1
Nickel alloys, e. g.:	Austenitic steels, e.g.:
+ 2.4602 / Alloy C-22	+ 1.4301 / AISI 304
+ 2.4819 / Alloy C-276	+ 1.4404 / AISI 316L
Titan materials, e. g.:	Nickel alloys, e. g.:
+ 3.7025 / AISI B265 Gr1	+ 2.4602 / Alloy C-22

Flow directors are made from plate materials as well. No elastomers are used in XPS heat exchangers. Fully welded units are absolutely gasket-free. The standard configuration of openable heat exchangers is with graphite tanged steel flat-ring gaskets.

# Dimensions

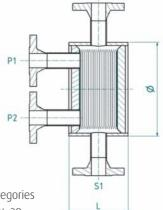
_							
		XPS 50	XPS 100	XPS 150	XPS 200	XPS 300	
	S1, S2	3/4" - 4"	1"- 10"	2" - 14"	2"-28"	2" - 24"	
	P1, P2	2″	4″	6″	8″	12″	
	Ø [mm]	360	610	890	1.100	1.400	
	L [mm]	from 150 (depending on number of plates and design pressure) to 2.400					
	Area [m <sup>2</sup> ]	1.5 to 30	max 100	max 320	max 500	max 700	

Plate material with a thickness from 0.6 to 1.25 mm is used. All sizes can be delivered with H-, Lor G-plates. Liquid hold-up varies from 3 to 1,000 litres per pressure chamber.

# **Operating Parameters**

The maximum parameters depend on the size of the unit, the materials used and the thickness of the material.

Operating Pressure: Operating Temperature: Dynamic Viscosity: -1 to 150 bar(g) -200 to 500°C up to 8.000 mPa s



S2

# **Approvals**

According to PED, XPS heat exchangers are classified as pressure vessels in categories I - IV. The conformity assessment is according to module G. Before delivery, an individual design and pressure test is carried out for each unit. Some designs are delivered with a type-examination certificate.

GESMEX designs and manufactures compact heat exchangers for industrial applications. We continuously invest in product development and state-of-the-art manufacturing technology for highly effective heat exchangers and long-run safe operations of our customers.

#### **GESMEX GmbH**

Werkstr. 226 19061 Schwerin Germany



+

+

Phone +49 385- 61 73 86-0 Fax +49 385- 61 73 86-29

E-mail: info@gesmex.com web: www.gesmex.com





B1617BTF - General Pacheco Buenos Aires - Argentina www.flowproen.com